Elementary Literacy in Geneva CUSD 304

Spelling/Encoding

# Orthographic Mapping

Orthographic mapping is what happens when different processing systems in the brain work in concert to connect a word's spoken sounds, written letters, and meaning. For instance, a student sees the letters "r-e-d," links them with the sounds /r//e//d/, and calls up their knowledge of the color red.

The process of storing a word permanently in memory for instant retrieval.

# Understanding Words & Parts-Morphology

Root Prefix Suffix Latin Greek

## The Process to Orthographically Map Words

Hear

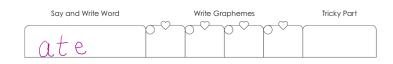
Explain

Assign

Record

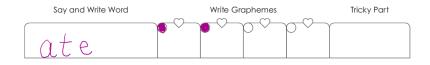
Think

#### How many sounds or syllables do you hear in the word?



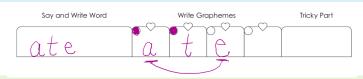


#### Explain how you know using finger stretching, whale talk, or syllable lines.



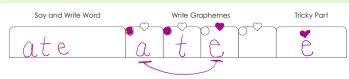


#### Assign letters to each sound/syllable you hear in the word.





#### Record tricky parts with a heart(s).





#### Think of the spelling of the word.





Name: Unit 20 Extra Practice

<b>S</b>	Spell	It!				syllable words	
<ol> <li>Listen to each word.</li> <li>Put dots in the circles for each sound.</li> <li>Write the graphemes in the boxes.</li> <li>Draw a heart over the tricky parts if needed. ship</li> </ol>					Example: C		
	P			70			
shut O	P	70	70	P			
dish	p	P	P	p			
rash	p	70	p	p			
shot	p	p	p	p	p		
shed	p	p	p	p	p		
wax	p	7	p	p	p		
cap	p	70	70	p	<b>P</b>		
hush	p	7	p	p	<b>P</b>		
bed	p	p	p	p	p		

	ATH GE	

ame:			

#### Unit 2 Lesson 1: The Earth

I can break down the spelling of words by using syllable lines.

meteorite	1	
peninsula	2	
crater	3	
disaster	4	
limestone	5	
*cavern* sinkhole	6	
archaeologist	7	
*aquatic*	8	
fossil	9	
*Spelling Focus Word*	10	

#### Latin Roots:

- cav
- aqua
   Greek Roots

#### astr

geo

#### How to Break Down Spelling Words Using Syllable Lines

- 1. Clap or hum the syllables.
- 2. Write the syllable lines.
- Write the graphemes (letters) to represent phonemes (sounds) on each syllable line.
- 4. Identify the tricky parts by placing a heart over those letters.
- 5. Box Greek or Latin Root.

# Instructional Practices

#### DO THIS

Identify sounds & syllables

Verify sounds & syllables

Assign letters to sounds & syllables

Identify tricky parts of words

Spell the words

**Spelling Check-ins** 

#### **NOT THIS**

Memorize lists of words

Rainbow write lists of

words

Write lists of word a

specified number of

times

Write lists of words in

alphabetical order

Weekly spelling tests

## Our guests

## Mill Creek 1st Grade

• Mrs. Dabkowski, Mrs. Francis, Mrs. Bruno

# Williamsburg 4<sup>th</sup> Grade

• Ms. Buchman

## Mill Creek 5<sup>th</sup> Grade

• Mrs. Stajduhar

#### **LESSON 2**

66666666

genius

agreeable

passive

genuine

graceful

compatible

compassionate

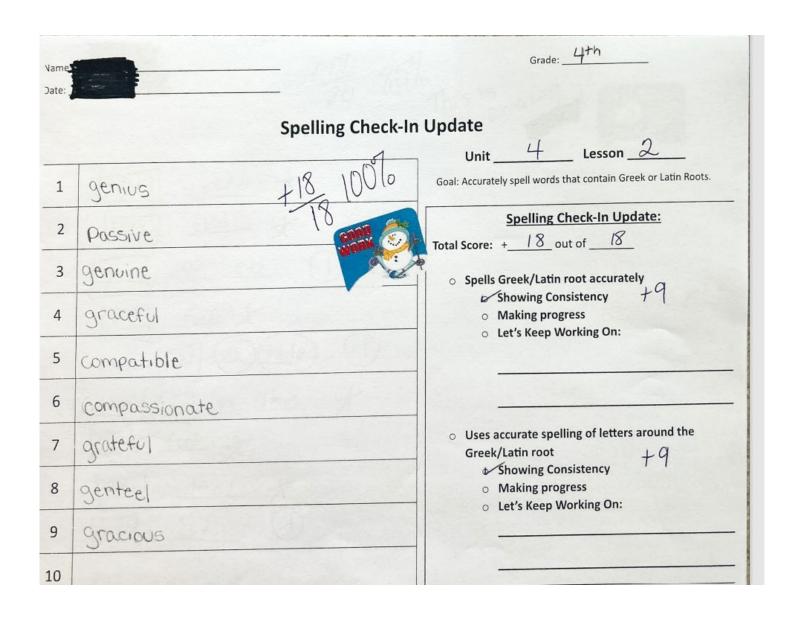
grateful

genteel

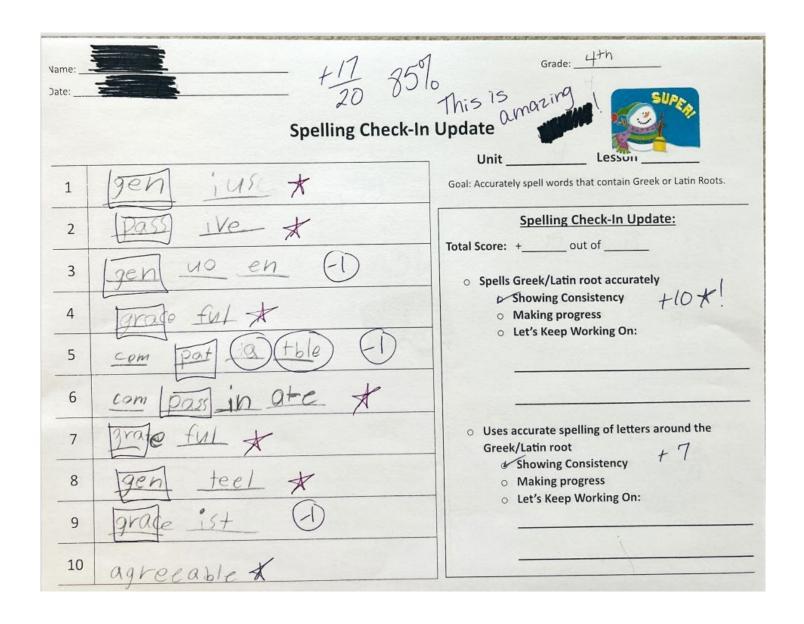
gracious

# Guess the Word Game...

# 4th Grade Spelling Check-ins



# 4th Grade Spelling Check-ins



# 5th Grade Spelling





Spelling Test Scores increase from 76% to 98%



MAP scores in vocabulary have increased.



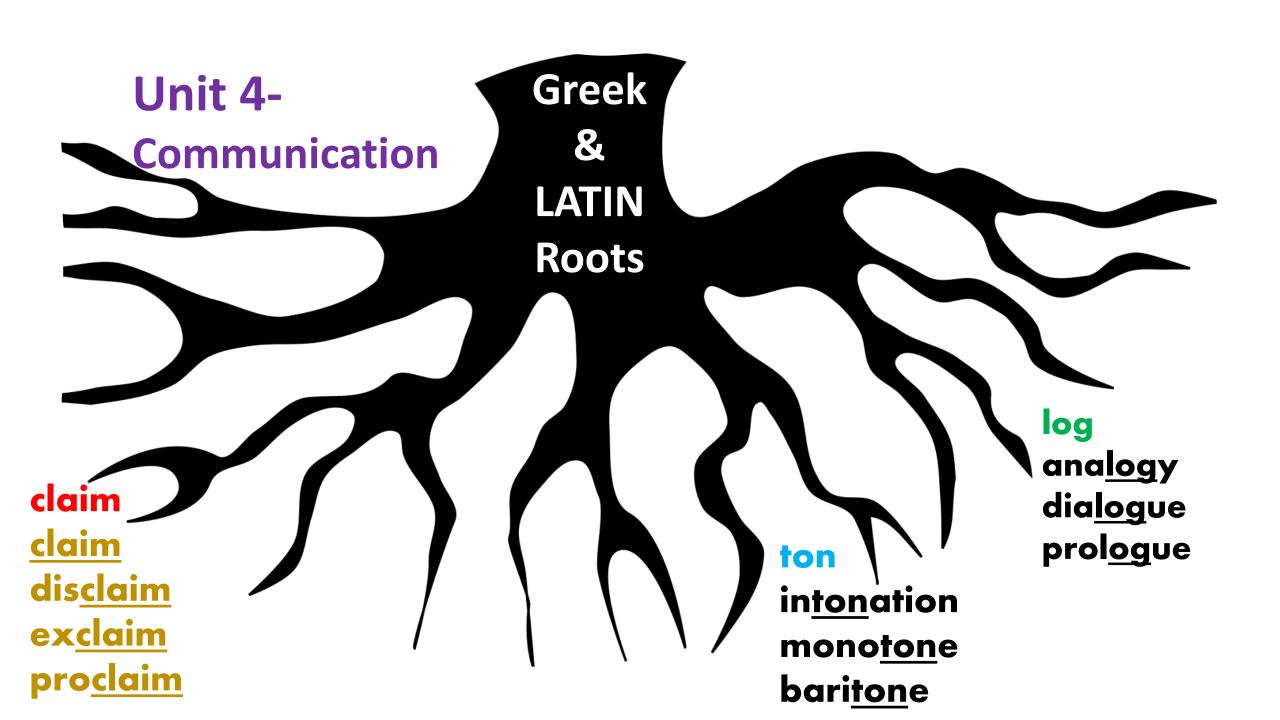
Students are recognizing Greek & Latin roots in other words & books they are reading.



Identifying the tricky parts in the word is helping them to recognize what parts of the word they need to practice.



Students are using the words in their writing & continuing to spell them correctly!



# intonation

me:	Unit 4	Lesson 2: Communication
I can	break down t	he spelling of words by using syllable lines.
*claim*	1	
*analogy*	2	
*intonation*	3	
*dialogue*	4	
*monotone*  *exclaim*	5	
*disclaim*	6	
*prologue*	7	
*baritone*	8	
*proclaim*	9	
*Spelling Focus Wo	rd* 10	
atin/Greek Root	Meaning	How to Break Down Spelling Words Using Syllable Lines
claim		Clap or hum the syllables.     Write the syllable lines.     Write the graphemes (letters) to represent phonemes.
ton		(sounds) on each syllable line.  4. Identify the tricky parts by placing a heart over those letters.
log		5. Box Greek or Latin Root.

# in to na tion


### Latin Roots:

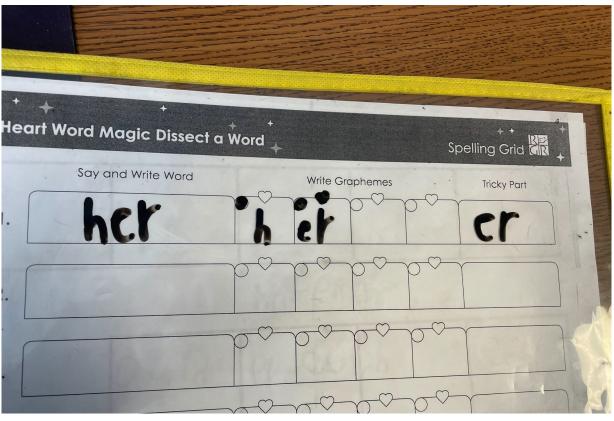
- · claim
- ton

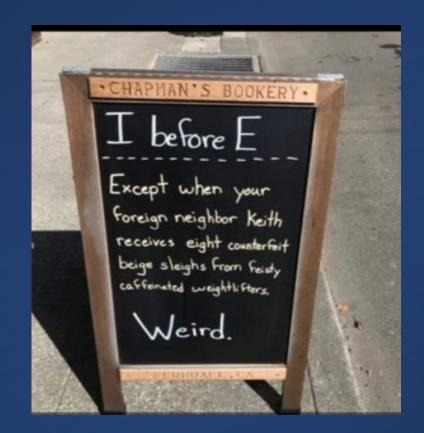
Greek Root:

· log

# Heart Words and Multisyllabic Words (First Grade)







Thank You

Questions